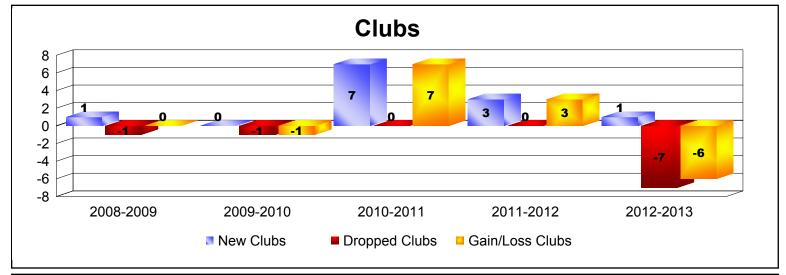
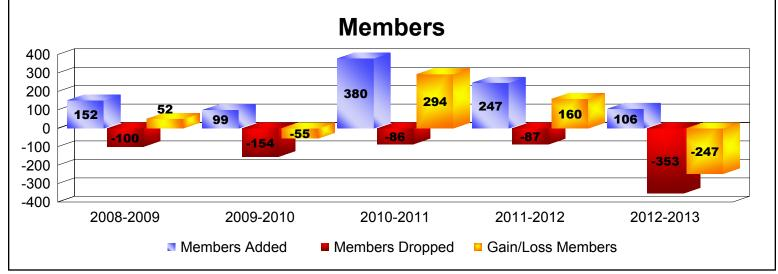
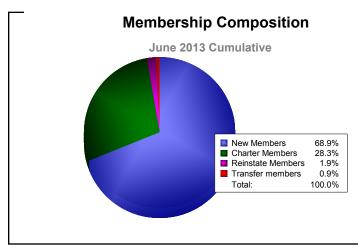
District M 2

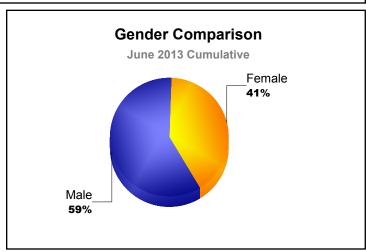
As of June 2013 Cumulative

Year	New Clubs	Dropped Clubs	Gain/ Loss Clubs	New Members	Charter Members	Reinstate Members	Transfer Members	Total Member Added	Total Members Dropped	Gain/ Loss Members
2008-2009	1	-1	0	117	34	0	1	152	-100	52
2009-2010	0	-1	-1	84	0	14	1	99	-154	-55
2010-2011	7	0	7	176	195	4	5	380	-86	294
2011-2012	3	0	3	165	75	6	1	247	-87	160
2012-2013	1	-7	-6	73	30	2	1	106	-353	-247
Average	2	-2	1	123	67	5	2	197	-156	41









MBR0065 Page 1 of 1 9/12/2013 11:21:55AM